

**Grade 2** 

Skills Vowel Code Flip Book

Grade 2

Skills

## Vowel

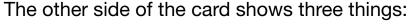
**Code Flip Book** 

## Vowel Code Flip Book

In Grade 2, the code information is presented to students through two instructional tools: (1) Code Flip Books (one for consonants and one for vowels), used for group instruction and classroom display; and (2) Individual Code Charts, one per student. The Code Flip Books are used with a set of Spelling Cards that are to be affixed to the appropriate Code Flip Book pages as sounds and spellings are reviewed and taught. The Code Flip Books show (in grey print) the spellings for all sounds taught in Grade 2. As you review the sounds and introduce new sounds in later Grade 2 units, you will be asked to place the Spelling Card on the appropriate Code Flip Book page.



Each Spelling Card is printed front and back. One side of the card shows the sound.





The top of this side of the card shows the spelling. The bottom shows a sample word containing the spelling. In the middle is a power bar. The power bar gives an indication of how common this spelling is for the sound it represents. A long power bar that stretches almost across the card means that this is the main spelling for the sound and there are very few words that have this sound spelled any other way. A very short power bar means that the spelling is less common and occurs in fewer English words.

Also note vowel sounds will always be written in green on the Spelling Cards because when saying a vowel sound, the mouth is wide open, letting the air "go." The r-controlled vowel sounds are written in a different color, blue, to show that they are a combination of a vowel sound and a consonant sound.

© 2026 Amplify Education, Inc. and its licensors www.amplify.com

© 2015 The Core Knowledge Foundation and its licensors www.coreknowledge.org

ISBN 979-8-89404-609-9

This work is licensed under a Creative Commons Attribution-NonCommercial-ShareAlike 4.0 International License.

You are free

to Share—to copy, distribute, and transmit the work to Remix—to adapt the work

## Under the following conditions:

**Attribution**—You must attribute any adaptations of the work in the following manner:

This work is based on original works of Amplify Education, Inc. (amplify.com) and the Core Knowledge Foundation (coreknowledge.org) made available under a Creative Commons Attribution-NonCommercial-ShareAlike 4.0 International License.

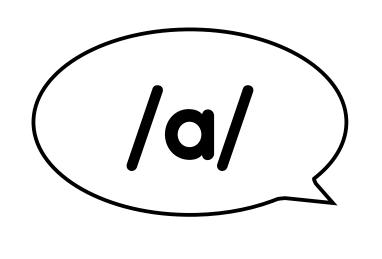
https://creativecommons.org/licenses/by-nc-sa/4.0/

**Noncommercial**—You may not use this work for commercial purposes. Contact help@amplify.com for questions and permissions.

**Share Alike**—If you alter, transform, or build upon this work, you may distribute the resulting work only under the same or similar license to this one by including the attribution language above.

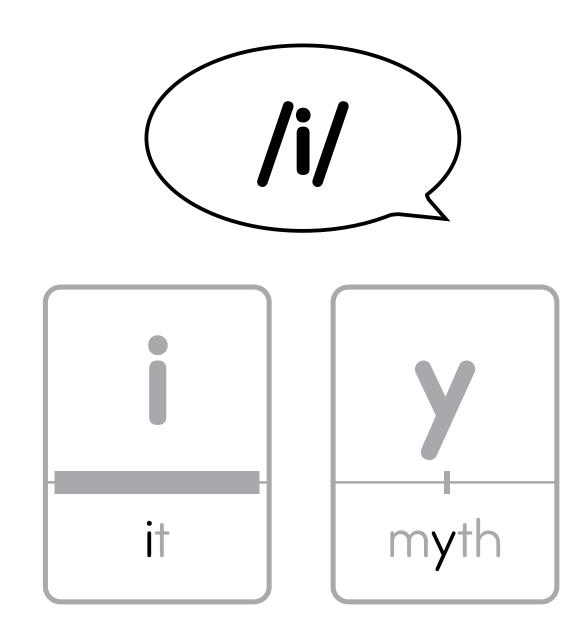
Trademarks and trade names are shown in this book strictly for illustrative and educational purposes and are the property of their respective owners. References herein should not be regarded as affecting the validity of said trademarks and trade

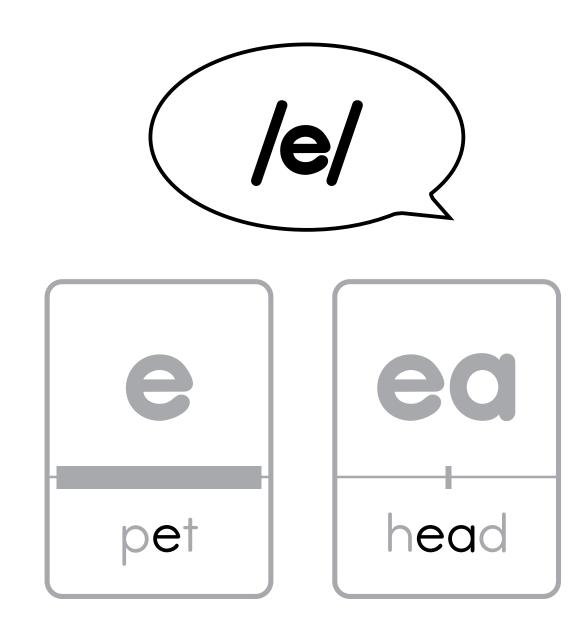
Printed in the USA 01 XXX 2024








hat

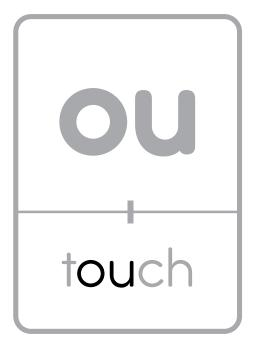





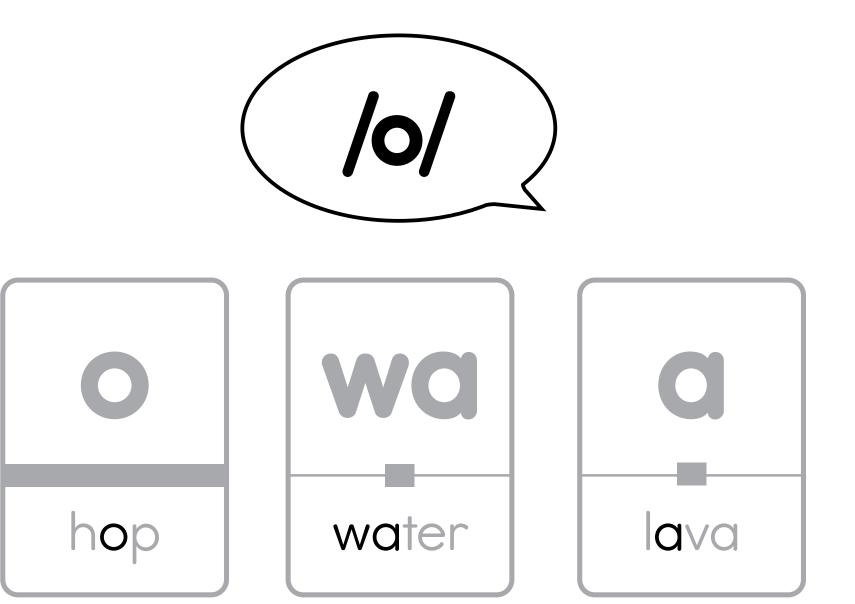





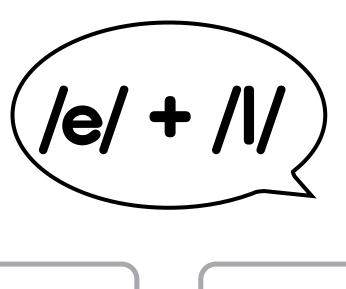













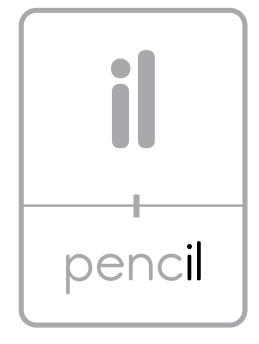







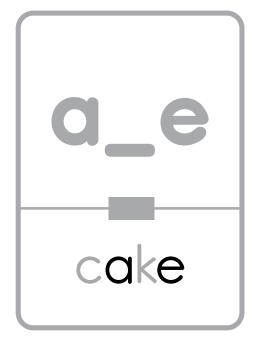





















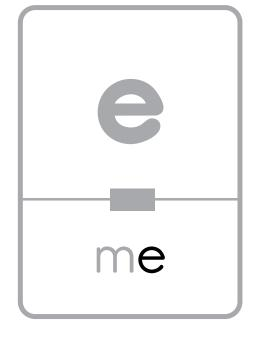


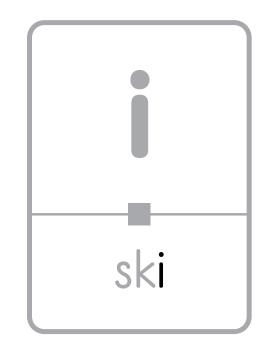









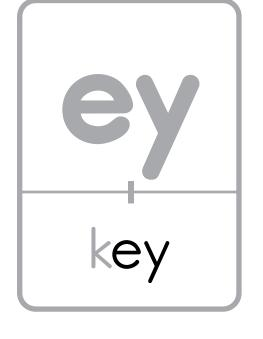





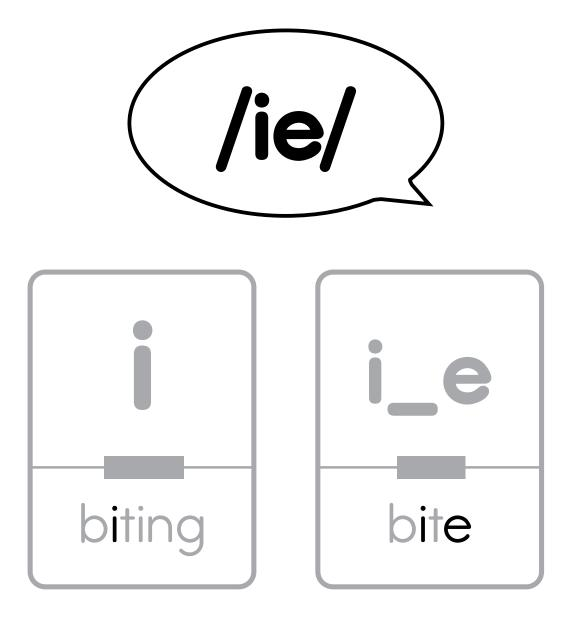


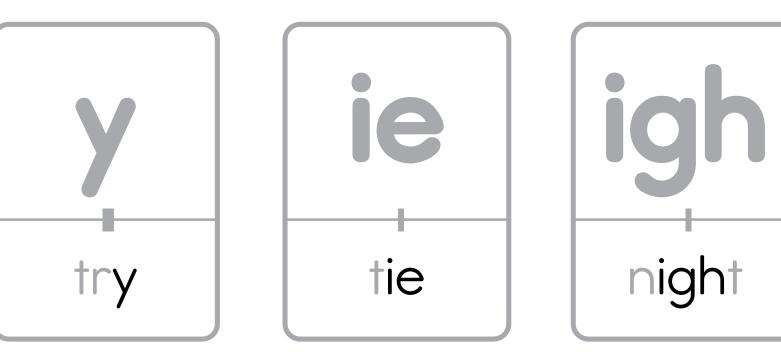


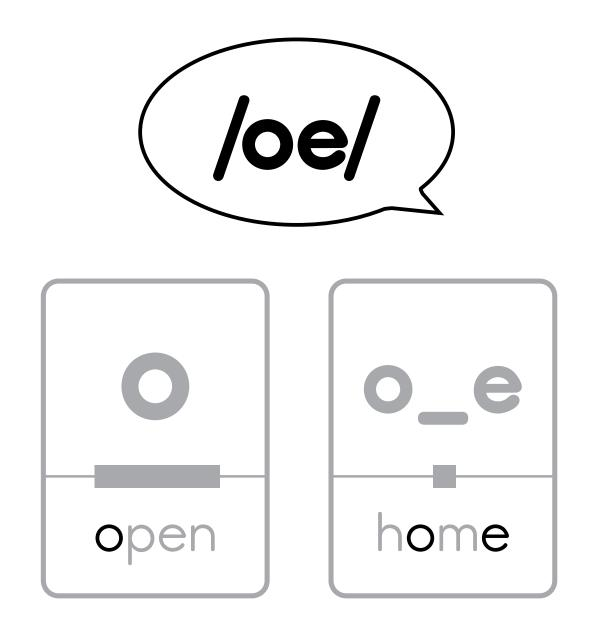


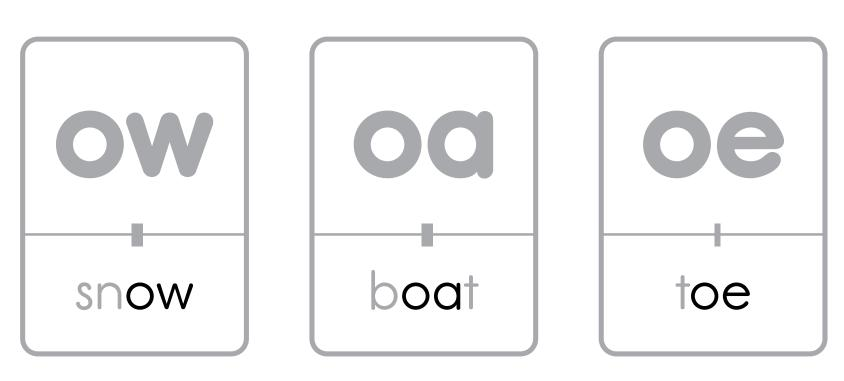





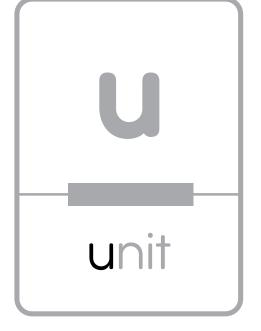








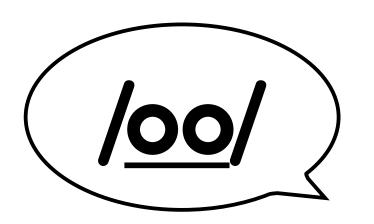








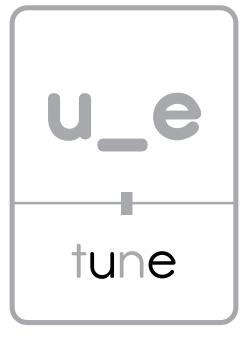














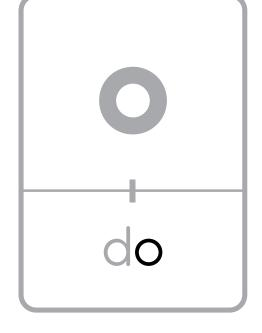


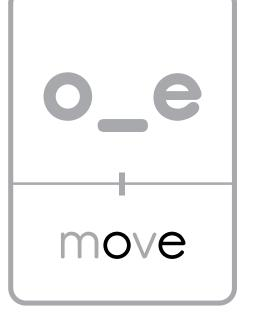


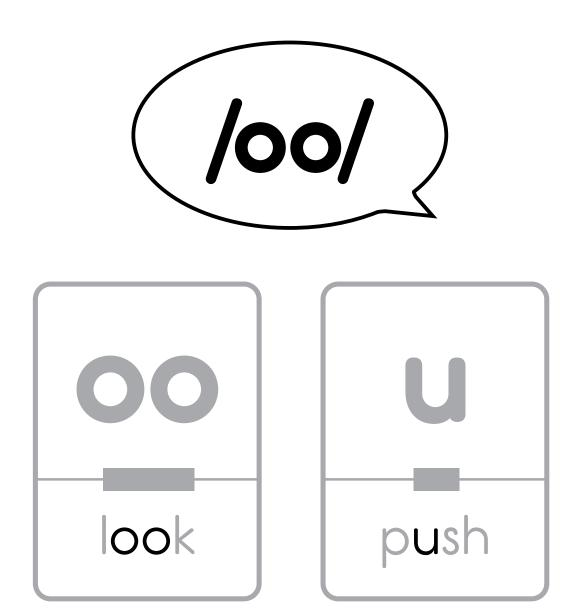









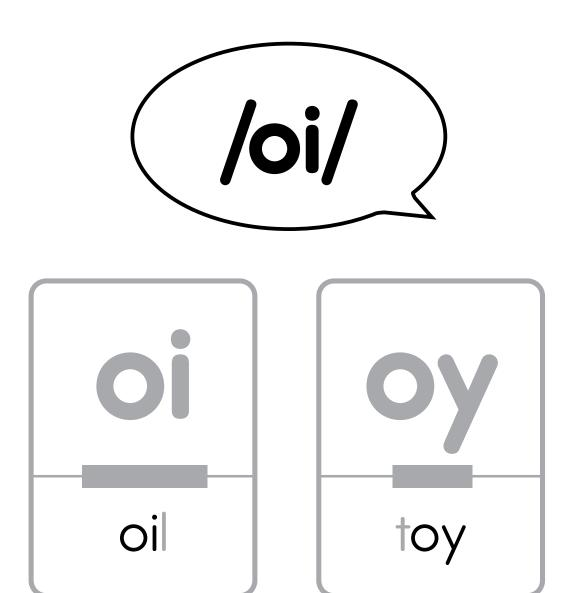

















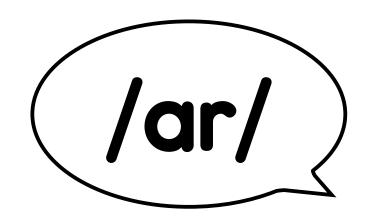






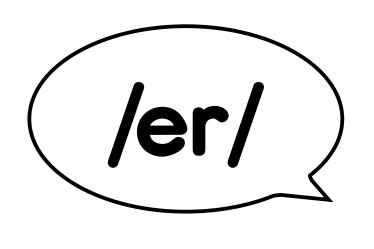






ar


car





her















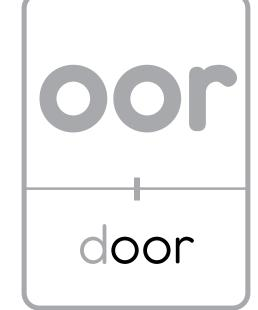
for

















Grade 2 | Skills | Vowel Code Flip Book